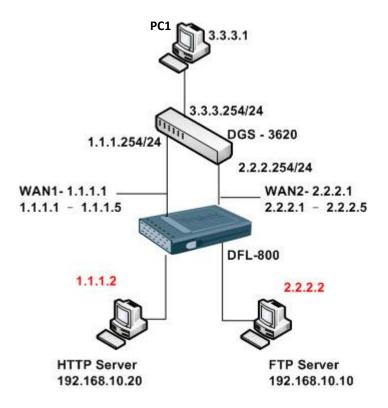
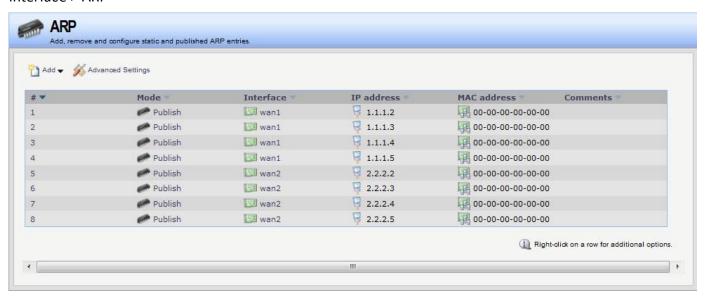
[Topology]

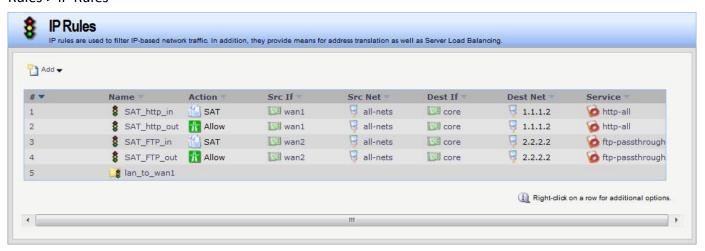


[DFL-800 Setup]

1. Interface > ARP



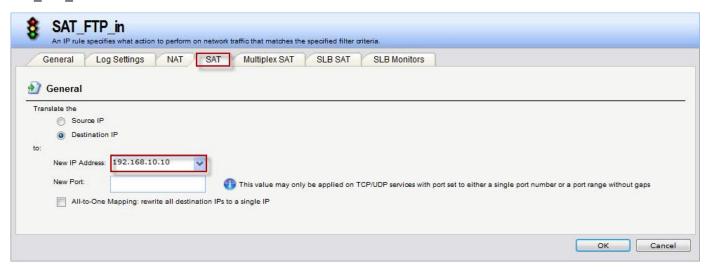
2. Rules > IP Rules



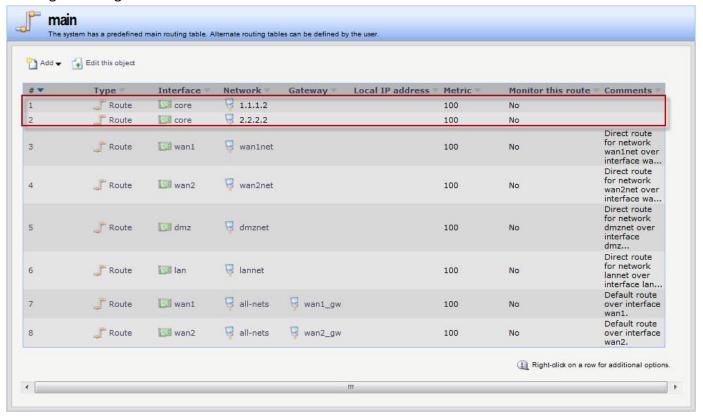
SAT_http_in



SAT_FTP_in



3. Routing > Routing Tables > main



4. Routing > Routing Tables > Add Create a new Routing table for FTP.



Routing > Routing Rules > Add

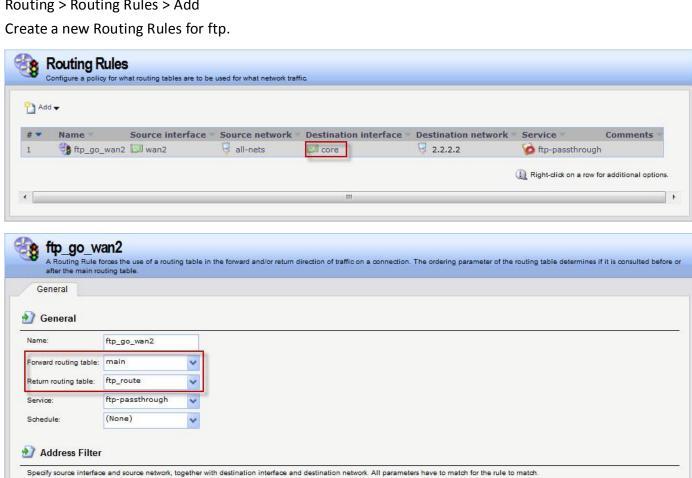
Interface

wan2 core

Comments

Network all-nets

2.2.2.2



OK Cancel

[Test]

1. PC1 connect FTP server with 2.2.2.2

DFL-800:/> connections -show -all						
State	Proto	Source	Destination	Tmout		
TCP_OPE	I TCP	wan2:3.3.3.1:49193	core:2.2.2:21	262003		

2. PC1 connect HTTP server with 1.1.1.2.

DFL-800:/> connections -show -num=100						
State	Proto	Source	Destination	Tmout		
UDP	UDP	lan:192.168.10.20:57539	wan1:168.95.1.1:53	126		
UDP	UDP	lan:192.168.10.20:57539	wan1:8.8.8.8:53	126		
UDP	UDP	lan:192.168.10.20:54433	wan1:8.8.8.8:53	127		
UDP	UDP	lan:192.168.10.20:54433	wan1:168.95.1.1:53	127		
UDP	UDP	lan:192.168.10.20:55229	wan1:8.8.8.8:53	125		
UDP	UDP	lan:192.168.10.20:55229	wan1:168.95.1.1:53	125		
TCP_OPE	N TCP	wan1:3.3.3.1:49197	lan:1.1.1.2:80	262140		
UDP	UDP	lan:192.168.10.20:51077	wan1:172.17.102.151:389	126		
UDP	UDP	lan:192.168.10.20:49831	wan1:168.95.1.1:53	128		
UDP	UDP	lan:192.168.10.20:49831	wan1:8.8.8.8:53	127		
TCP_OPE	N TCP	wan1:3.3.3.1:49196	lan:1.1.1.2:80	58		

```
DFL-800:/> rules -verbose
Contents of ruleset; default action is DROP
                             Destination
  Act. Source
                                                   Protocol/Ports
                                                   "http-all"
 SAT wan1:0.0.0.0/0 core:1.1.1.2
  "SAT_http_in" | SETDEST 192.168.10.20 | Use: 2
                                                FWLOG:default SYSLOG:default
  Allow wan1:0.0.0.0/0
                                                   "http-all"
                             core:1.1.1.2
  "SAT_http_out" Use: 2
                           FWLOG:default SYSLOG:default
                                                   "ftp-passthrough"
 SAT
       wan2:0.0.0.0/0 core:2.2.2.2
                                               FWLOG:default SYSLOG:default
  "SAT_FTP_in"
                SETDEST 192.168.10.10 Use: 4
  Allow wan2:0.0.0.0/0
                                                   "ftp-passthrough"
                             core:2.2.2.2
  "SAT_FTP_out" Use: 4
                          FWLOG:default SYSLOG:default
  Drop lan:192.168.10.0/24
                                                   "smb-all"
                             wan1:0.0.0.0/0
  "drop smb-all" Use: 0
       lan:192.168.10.0/24
                                                   "ping-outbound"
                             wan1:0.0.0.0/0
  "allow ping-outbound" Use: 0
  NAT lan:192.168.10.0/24
                                                   "ftp-passthrough"
                             wan1:0.0.0.0/0
  "allow_ftp-passthrough" Use: 0
       lan:192.168.10.0/24
                                                   "all tcpudp"
                             wan1:0.0.0.0/0
  "allow standard" Use: 36
```